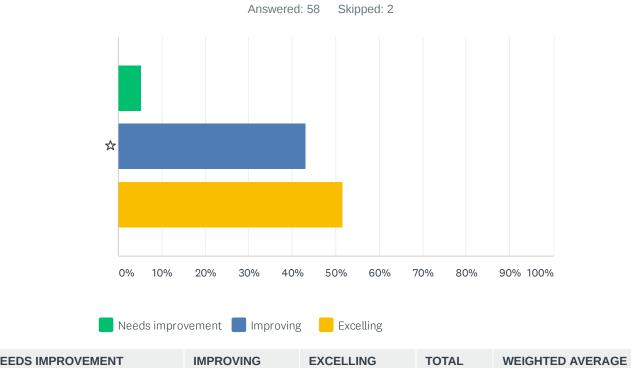
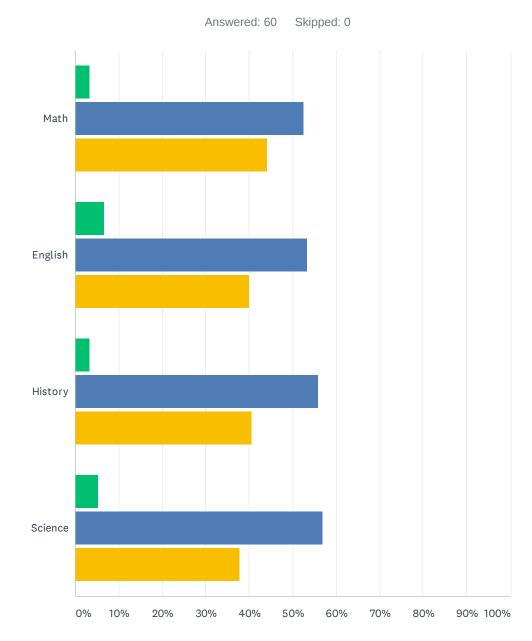
Q1 How do you view your child is doing academically so far this year?



	NEEDS IMPROVEMENT	IMPROVING	EXCELLING	TOTAL	WEIGHTED AVERAGE	
☆	5.17%	43.10%	51.72%			
	3	25	30	58		2.47

Q2 How satisfied are you with your child's academic progress this year?



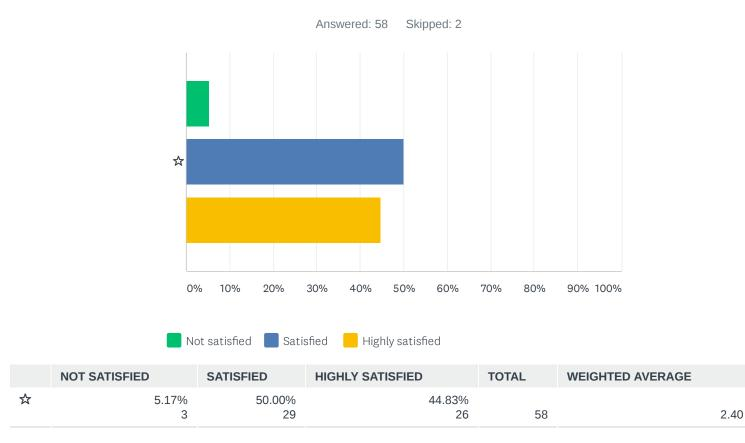
Not satisfied

Satisfied

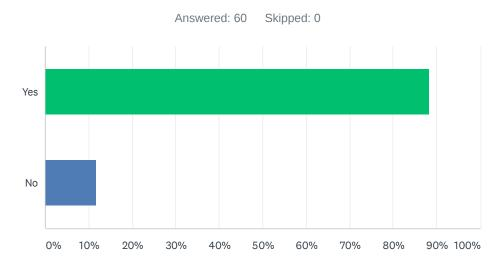
Highly satisfied

	NOT SATISFIED	SATISFIED	HIGHLY SATISFIED	TOTAL	WEIGHTED AVERAGE	
Math	3.39%	52.54%	44.07%			
	2	31	26	59		2.41
English	6.67%	53.33%	40.00%			
	4	32	24	60		2.33
History	3.39%	55.93%	40.68%			
	2	33	24	59		2.37
Science	5.17%	56.90%	37.93%			
	3	33	22	58		2.33

Q3 How satisfied are you with opportunities to develop your whole child at MA?

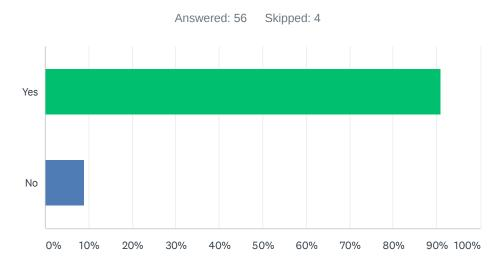


Q4 Does the school provide effective means of communication?



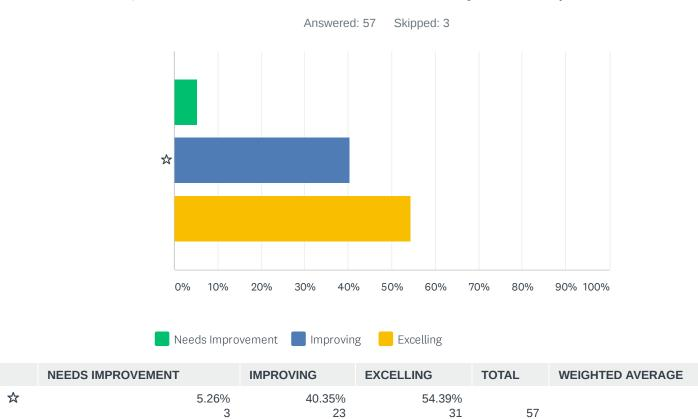
ANSWER CHOICES	RESPONSES	
Yes	88.33%	53
No	11.67%	7
TOTAL		60

Q5 Does the school provide opportunities for your voice to be heard?



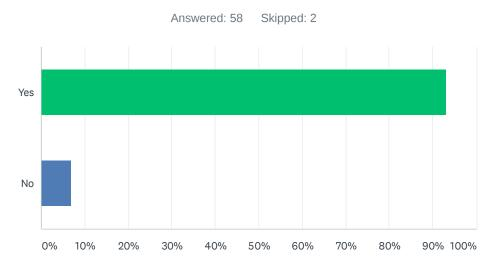
ANSWER CHOICES	RESPONSES	
Yes	91.07%	51
No	8.93%	5
TOTAL		56

2.49



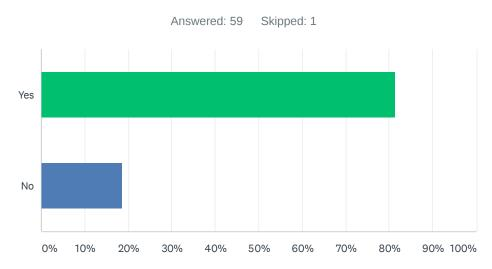
Q6 Please rank Monument Academy's atmosphere.

Q7 Do you feel like your student is connected to the MA community? (i.e. student to student to student to staff)



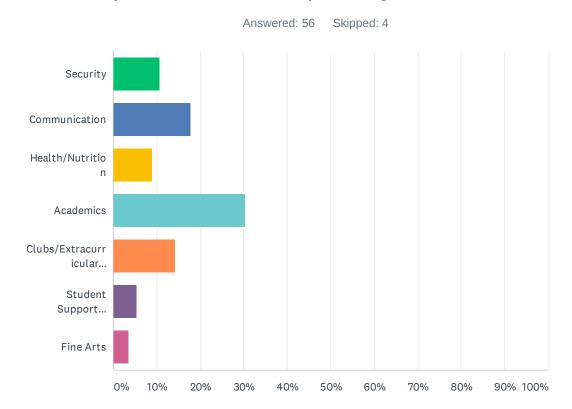
ANSWER CHOICES	RESPONSES	
Yes	93.10%	54
No	6.90%	4
TOTAL		58

Q8 Are you currently involved at MA in any capacity?



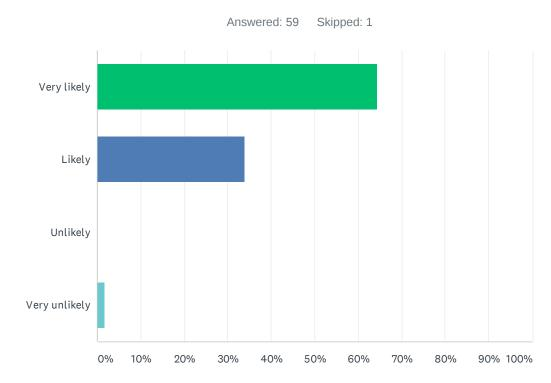
ANSWER CHOICES	RESPONSES	
Yes	81.36%	48
No	18.64%	11
TOTAL		59

Q9 Which do you feel is the most pressing issue for MA to address?



ANSWER CHOICES	RESPONSES	
Security	10.71%	6
Communication	17.86%	10
Health/Nutrition	8.93%	5
Academics	30.36%	17
Clubs/Extracurricular Activities	14.29%	8
Student Support Services	5.36%	3
Fine Arts	3.57%	2
TOTAL		56

Q10 How likely are you to recommend our school to others?



ANSWER CHOICES	RESPONSES
Very likely	64.41% 38
Likely	33.90% 20
Unlikely	0.00% 0
Very unlikely	1.69% 1
TOTAL	59