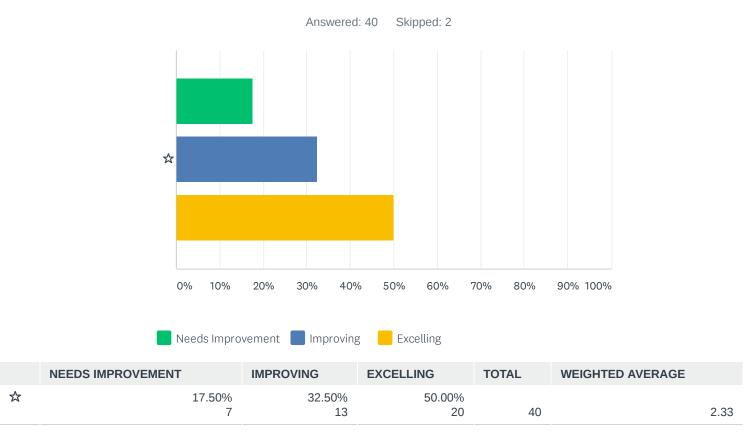
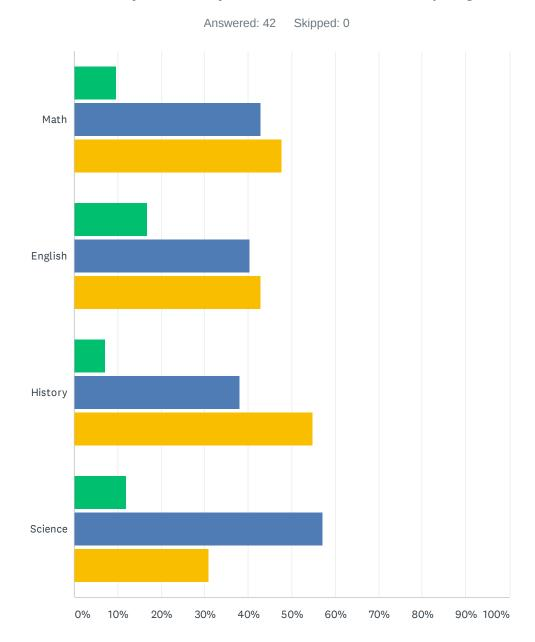
Q1 How do you view your child is doing academically so far this year?



Q2 How satisfied are you with your child's academic progress this year?



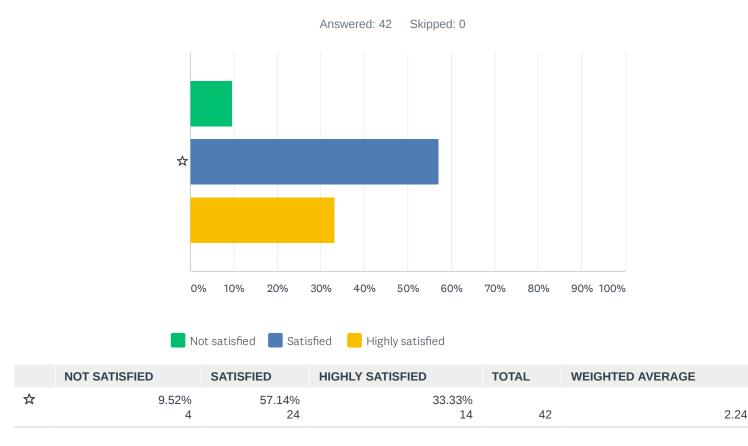
Not satisfied

Satisfied

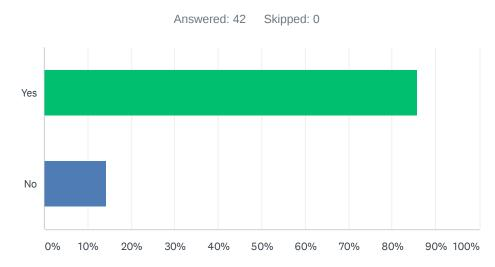
Highly satisfied

	NOT SATISFIED	SATISFIED	HIGHLY SATISFIED	TOTAL	WEIGHTED AVERAGE	
Math	9.52%	42.86%	47.62%			
	4	18	20	42		2.38
English	16.67%	40.48%	42.86%			
	7	17	18	42		2.26
History	7.14%	38.10%	54.76%			
	3	16	23	42		2.48
Science	11.90%	57.14%	30.95%			
	5	24	13	42		2.19

Q3 How satisfied are you with opportunities to develop your whole child at MA?

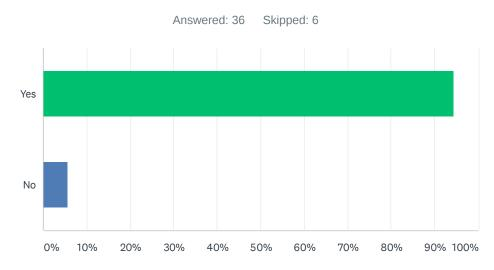


Q4 Does the school provide effective means of communication?



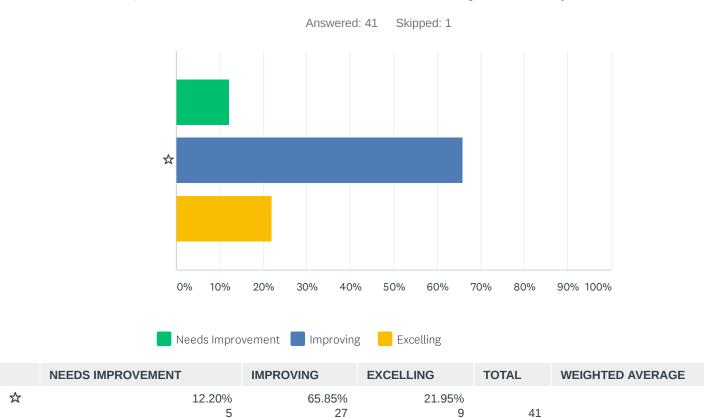
ANSWER CHOICES	RESPONSES	
Yes	85.71%	36
No	14.29%	6
TOTAL		42

Q5 Does the school provide opportunities for your voice to be heard?



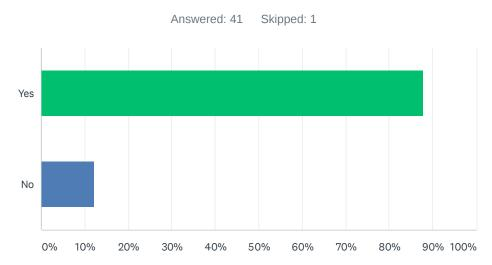
ANSWER CHOICES	RESPONSES	
Yes	94.44%	34
No	5.56%	2
TOTAL		36

2.10



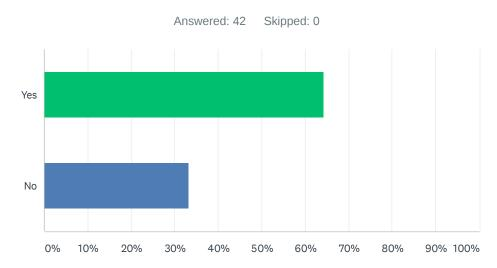
Q6 Please rank Monument Academy's atmosphere.

Q7 Do you feel like your student is connected to the MA community? (i.e. student to student to student to staff)



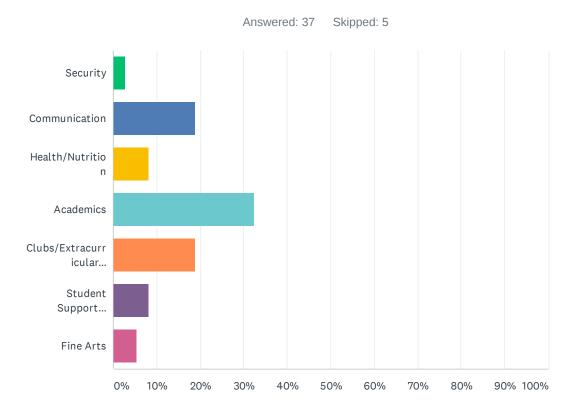
ANSWER CHOICES	RESPONSES	
Yes	87.80%	36
No	12.20%	5
TOTAL		41

Q8 Are you currently involved at MA in any capacity?



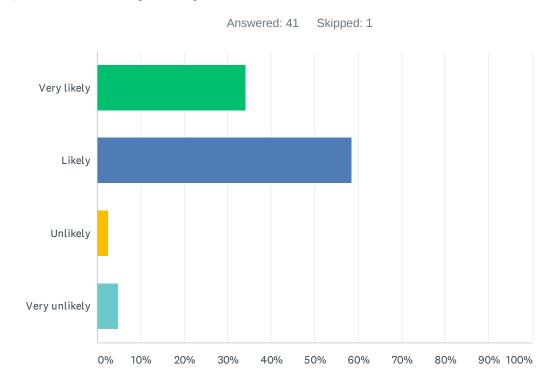
ANSWER CHOICES	RESPONSES	
Yes	64.29%	27
No	33.33%	14
TOTAL		42

Q9 Which do you feel is the most pressing issue for MA to address?



ANSWER CHOICES	RESPONSES	
Security	2.70%	1
Communication	18.92%	7
Health/Nutrition	8.11%	3
Academics	32.43%	12
Clubs/Extracurricular Activities	18.92%	7
Student Support Services	8.11%	3
Fine Arts	5.41%	2
TOTAL		37

Q10 How likely are you to recommend our school to others?



ANSWER CHOICES	RESPONSES	
Very likely	34.15%	14
Likely	58.54%	24
Unlikely	2.44%	1
Very unlikely	4.88%	2
TOTAL		41